

Parental controls guide



Parental Controls information

Type of guide

Smartphone and other devices

Features and Benefits

Once you've set up a 'Child Account' on your Windows 10 device you can manage your child's activity on the device and online. You get automated reports and weekly email breakdown of their activity to adjust settings if needed.

What specific content can I restrict?



What do I need?

Access to your Windows 10 computer, the administrator account (or an account with admin rights), your mobile phone number, a Microsoft email account for your child and access to it (if your child does not have an account you can create one during the process).



Step by step guide

Log in to the administrator account (or an account with admin rights), from the desktop click on the Windows icon in the bottom left of the screen and then click on the "Settings" cog to open the "Settings" menu.

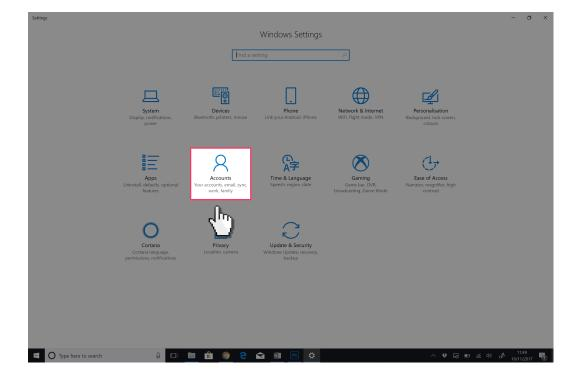
Recycle	Bin			
deskto				
=	Recently added Demand 5 Performance Perfo	Life at a gloro: Calondar Syspe Syspe New New New New New New New Ne	NETFLIX	
ی انگان انگان	# 7-Zip ~ A A A Marcess 2016 Acoss Stream Media ~ Macder DC Reader DC Acode And Charlen Control CC 2017 Image: Control of the Charlen Control CC 2017 Image: Control of CC Reader Control CC CR	Stem Packook Party V Moreach Store Surface Apple infrace		
-	𝒫 Type here to search	4 🗆 🚊 🏦 🥥 (e 🛋 💷 🖻	∧ ♥ □3 ■ 26 40 AP 11:42 16/11/2017



Step by step guide



Click on the "Accounts" section.





Step by step guide

3

Click on the "Family & other people" tab and then click on the "Add a family member" link.

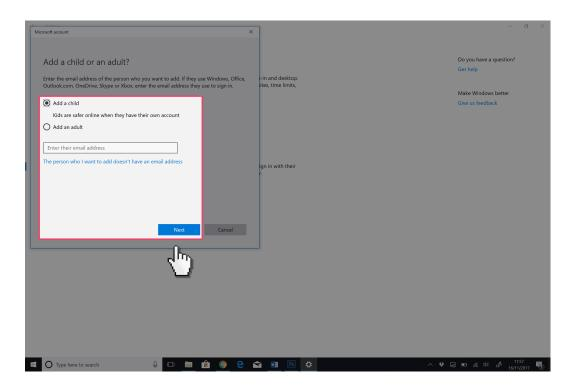
← Settings		-	٥	×
Home	Family & other people			
Find a setting	Your family	Do you have a question? Get help		
Accounts XE Your info Email & app accounts Sign-in options Access work or school Family & other people Sync your settings	Add your family so everybody gets their own sign-in and desktop. You can help kids stay safe with appropriate websites, time limits, apps and games.	Get neip Make Windows better Give us feedback		
	Set up assigned access			
Type here to search	🤑 🗆 🗎 🌒 🤤 🛋 🗃 🖻 🌞 🔷 🔿 🕸	} ■	56 /2017	8



Step by step guide

4

Select the "Add a child" radio button and then enter your child's Microsoft email address and click "Next".





Step by step guide

5

If your child does not have a Microsoft email address click on the "The person who I want to add doesn't have an email address" and then register an email address.

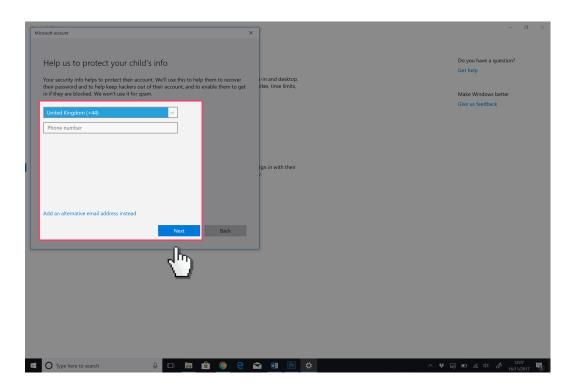
Microsoft account X	1		s ×
Add a child or an adult?		Do you have a question?	
Enter the email address of the person who you want to add. If they use Windows, Office,	r-in and desktop.	Get help	
Outlook.com, OneDrive, Skype or Xbox, enter the email address they use to sign in.	ites, time limits,		
**		Make Windows better	
Add a child		Give us feedback	
Kids are safer online when they have their own account			
O Add an adult			
Enter their email address			
The person who I want to add doesn't have an email address	ign in with their		
n.	<i>ŀ</i> .		
dim.			
_			
Next Cancel			
	J		
🖷 🔘 Type here to search 🛛 🚇 💷 💼 🍥 🤤 🗲	a 💵 🖻 🌣 🔷 🔶 🕯	🗈 🧟 印) 🧬 11:57 16/11/20	17 🖏



Step by step guide

6

Enter your mobile phone number and click "Next" then untick both boxes on the next screen and click "Next".





Step by step guide

7 Read this message and make a note of the "account.microsoft.com/family" web address which you will be using to monitor and alter your child's account. Click "Close".

Microsoft account	×	- 8 ×
Good to go! child2. @outlook.com has been added to your family and they now have the default settings for a child of their age. You can see their settings and make changes at any time at account microsoft.com/family Let them know that they'll need to be connected to the Internet the first time that they log in to the device.	+in and desktop. ites, time limits,	Do you have a question? Get help Make Windows better Give us feedback
	ign in with their 7	
Close Set up assigned access]	
🖬 🖸 Type here to search 🛛 🖨 🙆 🤗	- 🔄 🗃 🔟 💠 - 🗸 🛡	• ⊑a no aí 44 d ^a 1234 ■



Step by step guide

⁸You will now see the newly created account under "Your family" and they can log into their account on this computer. To ensure your child is protected they must be logged into their account when using the computer. Click on the "Manage family settings online" link.

← Settings		- D ×
Home	Family & other people	
Find a setting	Your family	Do you have a question?
	Maria ang Barrika na mbarrika ing ing ng kita DC. Adalah na n	Get help
Accounts	You can allow family members to sign in to this PC. Adults can manage family settings online and see recent activity to help kids	
AE Your info	stay safe.	Make Windows better
🖾 Email & app accounts	+ Add a family member	Give us feedback
🔍 Sign-in options	Child @outlook.com Can sign in	
Access work or school	Manage family settings online	
A, Family & other people	Other pe	
${\cal C}$. Sync your settings	Allow people and part of your family to sign in with their	
	own accounts won't add them to your family.	
	+ Add someone else to this PC	
	Set up assigned access	
O Type here to search	8 💷 🖬 🌐 🤤 😋 📾 📧 🏟	♥ □ ■



Step by step guide

9

You will now be on the online platform where you will manage the settings of your child's account. Click on the "Activity" link.

Microsoft Store - Products - Support	Search Microsoft.com 🔎 🙀 🍘	
ACCOUNT Your info Privacy Security Rewards Payment & billing ~ Services & subscriptic	ions Devices Family	
Your family		
R child2. @outlook.com		
Activity Screen time Content restrictions More options ~		
Add money so child2. @outlook.com can shop within limits	Add money	
\sim		
Adult -		
Manage permissions Leave family		
Add a family member		
Manage my child's profile info		
We've made some changes to family features, and more are on the way. Learn more		
Help with Microsoft family features		
Help with screen time limits		
Help with activity reporting		
Why does Microsoft charge me when I create an account for my child?		
More help with your Microsoft account	Erectback	



Step by step guide

Here you can set your reports, see your child's web searches, web browsing, Apps and games, and overall screen time. You are free to set restrictions for each of these categories. Click on the "Screen time" link.

Microsoft Store ~	Products ~ S	upport		Sea	rch Microsoft.com	· .	₽ ₽	0
Account Your info	Privacy Secur	ity Rewards	Payment & billing 🖂	Services & subscriptions	Devices	Family		
Activity Screen time Activity Screen time View activity from No To black inappropriate well sure kids are using Micros to change what type of stu time they can spend using Activity is collected from V	Content restrictions S vember 10 - today ~ bsites and receive web bo oft Edge or Internet Explo iff they can get, and Scre it.	owsing activity reports over. Go to Content re en time to change hou	s, make Activity strictions w much Email w	reporting On Sekly reports to me On browsing is blocked ③				
Searches When your child searches	the web, you'll see what	they looked for here.						
Web browsing							Change restrictions	
When your child visits web	sites, they'll appear here							
Apps and games							Change restrictions	
When your child uses apps	s or games, they'll appea	here.						
Screen time							Turn on restrictions	
When your child uses a de	vice, they'll appear here.						□ Feed	lback



Step by step guide

Here you will see the screen time for each device your child's account uses. You can set limits on these devices by activating the "Screen time limits" toggle buttons. Click on "Content restrictions".

Microsoft	Store ~	Products	 Support 				Search Microsoft.co	m /	0 Å	(
Account	Your info	Privacy	Security	Rewards	Payment & billing 🗸	Services & subscription	ns Devices	Family		
chil			@outle		om					
Activity	Screen time	Content restrict	tions Spendin	g						
EI Xb	ox screen time	è								
	h time can your c le period to allow					creen time limits				
Add a tim	e period to allow	some screen u	me arter school.)	•) Off				
	screen time									
	h time can your c 1e period to allow				v use it? (Tip: PC scre	en time limits) Off				
					_					
U ala sui	ith Microsoft	£								
нер м		Tarniny Teau	lies							
Help with	screen time limit	s								
Help with	activity reporting	i -								
Why does	Microsoft charge	e me when I cre	eate an account f	for my child?						

🖵 Feedback



Step by step guide

Now we can set what your child can purchase, age limits for games and apps, block applications, and block websites or set a list of websites that are accessible. The web restrictions only work on the Edge or Internet Explorer web browsers so ensure other browsers on your computer are blocked on this page. Click on "spending".

Microsoft Store - Products - Support	Search Microsoft.com
ACCOUNT Your info Privacy Security Rewards Payment & bill	ing Y Services & subscriptions Devices Family
child2. @ottbok.com Activity Screen time <u>Content restrictions</u> Spending	
₩ Purchases	
Choose what your child can get in the Microsoft Store. The age limit you set in Apps, games & media will help protect them from stuff that's too mature.	In Microsoft Store, my child can get Just free stuff ~ Tell me when my child gets something On
월 Apps, games & media	
Set an age limit to block inappropriate apps, games, and media. Anything that exceeds the content ratings you've decided are appropriate for your child will need your approval. This setting applies to Windows 10 and Xbox One devices.	Block inappropriate apps, games & media on Allow apps and games rated for 3-year-olds ~ View allowed ratings
Always allowed (0)	~
When you allow specific apps and games, they'll appear here.	
Always blocked (6)	<u>^</u>
Google Chrome	× Remove
360 Browser	× Remove
360 Safe Browser	× Remove 🖵 Feedback



Step by step guide

¹³ On this page, you can set if your child is able to purchase anything from the Microsoft Store as well as their purchase history.

Micr	osoft Store	 Products 	s ~ Suppor	t		s	earch Microsoft.cor	m P	Ä	
Accou	ר Your inf	o Privacy	Security	Rewards	Payment & billing ~	Services & subscriptions	Devices	Family		
	hild2. ^{ivity} Screen tim		@out ictions <u>Spendir</u>		om					
He	lp kids shop re	ponsibly								
to		from stuff that's to		what they want,	without spending too much.	Set content restrictions				
	Microsoft acc	ount balance								
		your child's Micro ying to buy someth			he freedom to shop on their e set.	own—unless, of				
8=	Purchase hist	ory								
Lo	oks like they haver	't bought anything	g yet.							
H	elp with Micro	soft family fea	itures							
He	p with screen time	limits								
He	p with activity rep	orting								
W	y does Microsoft	harge me when I o	create an account	for my child?						
M	re help with your	vlicrosoft account							☐ Fee	dback